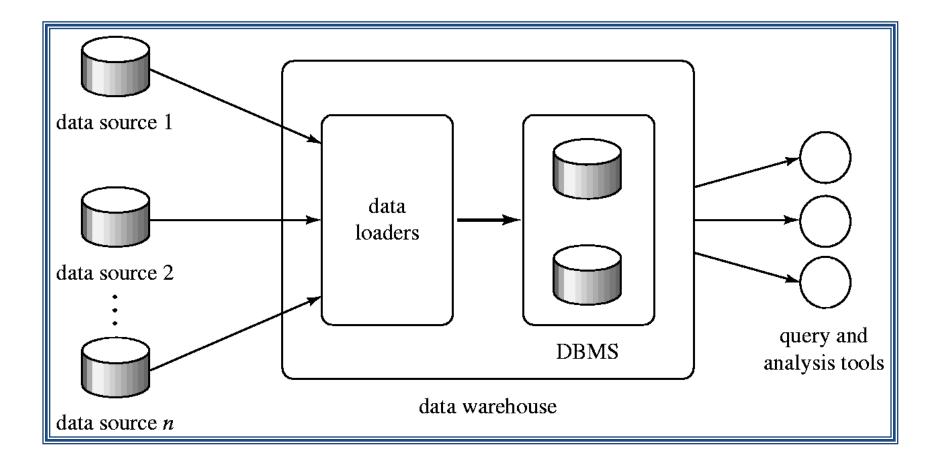
Data Warehousing part-2

Data Warehousing



Design Issues

- When and how to gather data
 - Source driven architecture: data sources transmit new information to warehouse, either continuously or periodically (e.g. at night)
 - Destination driven architecture: warehouse periodically requests new information from data sources
 - Keeping warehouse exactly synchronized with data sources (e.g. using two-phase commit) is too expensive
 - Usually OK to have slightly out-of-date data at warehouse
 - Data/updates are periodically downloaded form online transaction processing (OLTP) systems.
- What schema to use
 - Schema integration

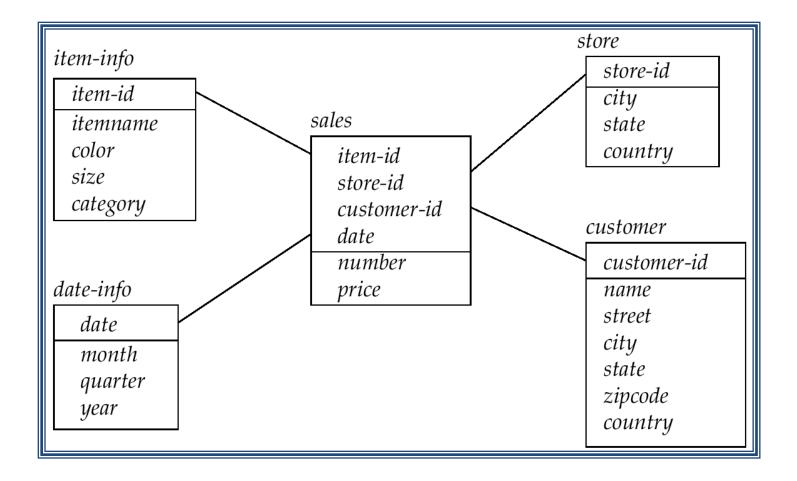
More Warehouse Design Issues

- Data cleansing
 - E.g. correct mistakes in addresses (misspellings, zip code errors)
 - Merge address lists from different sources and purge duplicates
- How to propagate updates
 - Warehouse schema may be a (materialized) view of schema from data sources
- What data to summarize
 - Raw data may be too large to store on-line
 - Aggregate values (totals/subtotals) often suffice
 - Queries on raw data can often be transformed by query optimizer to use aggregate values

Warehouse Schemas

- Dimension values are usually encoded using small integers and mapped to full values via dimension tables
- Resultant schema is called a star schema
 - More complicated schema structures
 - Snowflake schema: multiple levels of dimension tables
 - Constellation: multiple fact tables

Data Warehouse Schema



Data Mining

- Data mining is the process of semi-automatically analyzing large databases to find useful patterns
- **Prediction** based on past history
 - Predict if a credit card applicant poses a good credit risk, based on some attributes (income, job type, age, ..) and past history
 - Predict if a pattern of phone calling card usage is likely to be fraudulent
- Some examples of prediction mechanisms:
 - Classification
 - Given a new item whose class is unknown, predict to which class it belongs
 - Regression formulae
 - Given a set of mappings for an unknown function, predict the function result for a new parameter value

Data Mining (Cont.)

• Descriptive Patterns

- Associations
 - Find books that are often bought by "similar" customers. If a new such customer buys one such book, suggest the others too.
- Associations may be used as a first step in detecting causation
 - E.g. association between exposure to chemical X and cancer,
- Clusters
 - E.g. typhoid cases were clustered in an area surrounding a contaminated well
 - Detection of clusters remains important in detecting epidemics

Classification Rules

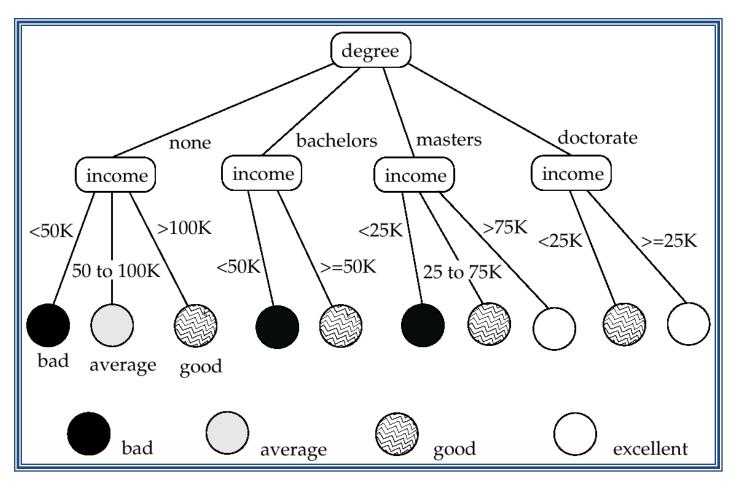
- Classification rules help assign new objects to classes.
 - E.g., given a new automobile insurance applicant, should he or she be classified as low risk, medium risk or high risk?
- Classification rules for above example could use a variety of data, such as educational level, salary, age, etc.
 - \forall person P, P.degree = masters **and** P.income > 75,000

 \Rightarrow P.credit = excellent

```
− \forall person P, P.degree = bachelors and
(P.income ≥ 25,000 and P.income ≤ 75,000)
⇒ P.credit = good
```

- Rules are not necessarily exact: there may be some misclassifications
- Classification rules can be shown compactly as a decision tree.

Decision Tree



Construction of Decision Trees

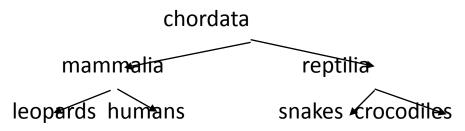
- **Training set**: a data sample in which the classification is already known.
- **Greedy** top down generation of decision trees.
 - Each internal node of the tree partitions the data into groups based on a partitioning attribute, and a partitioning condition for the node
 - Leaf node:
 - all (or most) of the items at the node belong to the same class, or
 - all attributes have been considered, and no further partitioning is possible.

Clustering

- Clustering: Intuitively, finding clusters of points in the given data such that similar points lie in the same cluster
- Can be formalized using distance metrics in several ways
 - Group points into k sets (for a given k) such that the average distance of points from the centroid of their assigned group is minimized
 - Centroid: point defined by taking average of coordinates in each dimension.
 - Another metric: minimize average distance between every pair of points in a cluster
- Has been studied extensively in statistics, but on small data sets
 - Data mining systems aim at clustering techniques that can handle very large data sets
 - E.g. the Birch clustering algorithm (more shortly)

Hierarchical Clustering

- ٠
 - (the word classification here does not mean a prediction mechanism)



- Other examples: Internet directory systems (e.g. Yahoo, more on this later)
- Agglomerative clustering algorithms
 - Build small clusters, then cluster small clusters into bigger clusters, and so on
- Divisive clustering algorithms
 - Start with all items in a single cluster, repeatedly refine (break) clusters into smaller ones

Clustering Algorithms

- Clustering algorithms have been designed to handle very large datasets
- E.g. the Birch algorithm
 - Main idea: use an in-memory R-tree to store points that are being clustered
 - Insert points one at a time into the R-tree, merging a new point with an existing cluster if is less than some δ distance away
 - If there are more leaf nodes than fit in memory, merge existing clusters that are close to each other
 - At the end of first pass we get a large number of clusters at the leaves of the R-tree
 - Merge clusters to reduce the number of clusters

Collaborative Filtering

- Goal: predict what movies/books/... a person may be interested in, on the basis of
 - Past preferences of the person
 - Other people with similar past preferences
 - The preferences of such people for a new movie/book/...
- One approach based on repeated clustering
 - Cluster people on the basis of preferences for movies
 - Then cluster movies on the basis of being liked by the same clusters of people
 - Again cluster people based on their preferences for (the newly created clusters of) movies
 - Repeat above till equilibrium
- Above problem is an instance of **collaborative filtering**, where users collaborate in the task of filtering information to find information of interest

Other Types of Mining

- **Text mining**: application of data mining to textual documents
 - cluster Web pages to find related pages
 - cluster pages a user has visited to organize their visit history
 - classify Web pages automatically into a Web directory
- **Data visualization** systems help users examine large volumes of data and detect patterns visually
 - Can visually encode large amounts of information on a single screen
 - Humans are very good a detecting visual patterns